UPPER MERION TOWNSHIP POLICE DEPARTMENT



2015 ANNUAL REPORT

INDEX - 2015 ANNUAL REPORT PAGE 1 **GENERAL INFORMATION** POLICE DEPARTMENT ORGANIZATION 2 ORGANIZATIONAL CHART 3 4 & 5 **COMMUNITY RELATIONS** CALLS FOR SERVICE 6 <u>ALARMS</u> 7 **DUI ARRESTS** 8 911 HANG UP RESPONSES 9 PARKING TICKETS 10 TRAFFIC STOPS 11 12 TRAFFIC CITATIONS TRAFFIC ACCIDENTS 13 CRIMES/CLEARANCE 14 PART 1 CRIMES/CLEARED 15 PART 2 CRIMES/CLEARED 16 JUVENILE CRIMES 17

MISSION STATEMENT

The Upper Merion Township Police Department is pledged to engage in a cooperative effort with our citizens to achieve and maintain a superior quality of life within our community. To the greatest extent possible, our actions will reflect the priorities of our citizens. Remaining committed to the principles of honesty, integrity, and professional ethics, we will work diligently to reduce the incidence and fear of crime and promote an atmosphere of well being. Our efforts are aimed at helping Upper Merion Township continue to be a good place to live, visit, work and worship.

GENERAL INFORMATION

The Upper Merion Township Police Department provides a full range of police services on a 24-hour-a-day basis. The Department services a geographical area of 16.7 square miles and is located in Montgomery County which is approximately 20 miles northwest of Philadelphia.

The Township is bordered by a 4.4 mile section of Route 76 (Schuylkill Expressway); a 5.2 mile section of the Pennsylvania Turnpike; and a 2.2 mile section of the County Line Expressway (Route 422), which are all patrolled by the Pennsylvania State Police.

Historic Valley Forge National Park, being mainly in Upper Merion Township, brings prestige and national recognition to the area. Also located in the Township is a large industrial area and the King of Prussia Plaza, which is one of the largest shopping complexes in the country. In addition to the industrial and business aspect of our community, we also host three elementary schools, one middle school and one high school. Although the resident population is 28,395 (2010 census), the commercial/transit/industrial composition invites an estimated daytime population of over 200,000 people.

The Upper Merion Police Department continually seeks to partner with our culturally diverse community to maintain a safe environment for our residents and the Township's many visitors.

On the Township's web-site (www.umtownship.org) various types of information can be accessed concerning the department's activities; including Crime Alerts, Weekly Crime Bulletins, Safety Tips, Community Response Unit, and the Lock for Life Program. Follow us on Twitter @UMerionPD.

2015 POLICE DEPARTMENT ORGANIZATION

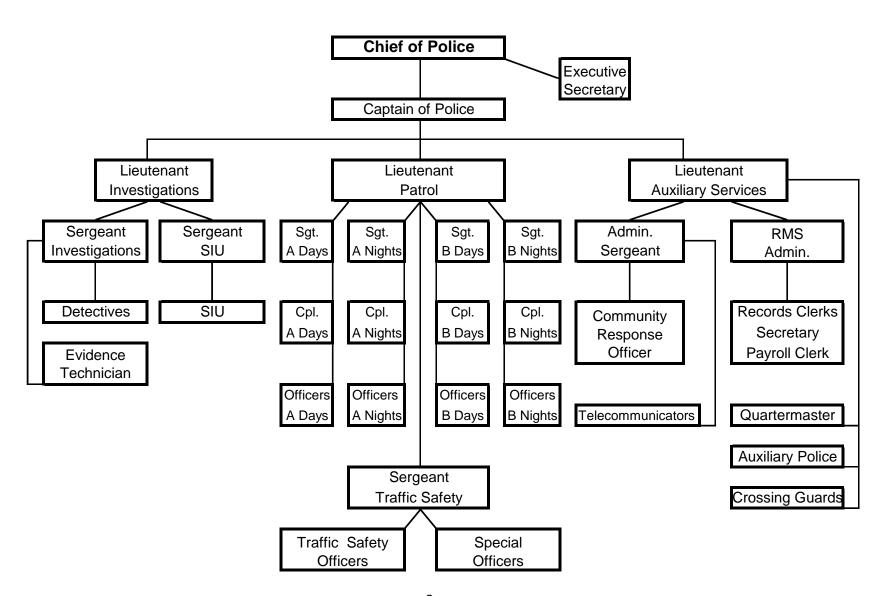
SWORN OFFICERS:

CHIEF OF POLICE		1
CAPTAIN OF POLICE		1
LIEUTENANTS		3
SERGEANTS		8
CORPORALS		4
PATROL OFFICERS		35
DETECTIVES		11
JUVENILE DETECTIVES		2
	TOTAL:	65

CIVILIAN EMPLOYEES:

RMS ADMINISTRATOR		1
TELECOMMUNICATORS: FULL-TIME		7
TELECOMMUNICATORS: PART-TIME		2
SECRETARIES		1
RECORDS DIVISION CLERKS		4
QUARTERMASTER		1
SPECIAL OFFICERS		2
CROSSING GUARDS		7
CROSSING GUARDS: SUBSTITUTE		2
EVIDENCE TECHNICIAN		1
	TOTAL:	28

Upper Merion Township Police Department Organizational Chart 2015



2015 COMMUNITY RESPONSE UNIT

In March of 1997 the Upper Merion Police Department established a full-time Community Relations Unit which has established a variety of programs to educate our residents and business community. In January of 2013 the Police Department changed the name to the Community Response Unit, along with the structure, to better respond to the needs of the Community, while keeping the integrity of the programs that were started and to add new programs with the intent of expanding services to the community. The change was also intended to highlight the fact that the entire department is community relations oriented and that community policing will remain very active throughout the Township.

POLICE CHAPLAIN PROGRAM

The Police Department established a Police Chaplain Program in an effort to aid the Department in its efforts to advance the Community Policing Concept. The program is a voluntary partnership between the Clergy and the Police Department to help improve the quality of life for residents and the Police Department. The partnership will endeavor to help maintain strong community relations through the exchange of vital information that will help residents better understand police activity and procedures. The Chaplain Program will make counseling and pastoral services available to our Community, and the members and families of the Police Department, whenever such services are requested. The Police Chaplain, who has training in pastoral care in the the world of law enforcement, will offer counseling and spiritual care during times of crisis, emergencies or turmoil, and the aftermath. There are currently seven clergy from different denominations who volunteered for this program, and are "on call" whenever their services are requested.

COP CAMP

The Police Department in cooperation with Upper Merion Park and Rec Department sponsored the 1st Annual Cop Camp at Heuser Park in 2013. The objective of the Camp was to encourage better understanding between the Police and area youth. The Cop Camp "Cadets" were taught teamwork, lessons in personal safety, respect for themselves and respect for others, as they participated in exciting well organized police activities. The camp was open to well-disciplined boys and girls who were township residents and who provided a good conduct letter from their school. The Cadets participated in physical activities and regimented police training. Some of the exciting sessions included Accident Investigation, Traffic stops with the Traffic Safety Unit, Hostage Rescue with the SWAT Team, K-9, Bicycle Unit, and Crime Scene Investigations with Upper Merion Detectives along with other aspects of police work. Teamwork and physical conditioning were accomplished by using games like tug of war, kickball, and an obstacle course along with running and other competitive physical activity. The Cadets also met Firefighters, Paramedics and numerous Police Officers. The Camp concluded the week with a graduation ceremony and a pizza party. The Police Department will continue with this successful program with the 4th Annual Cop Camp in 2016.

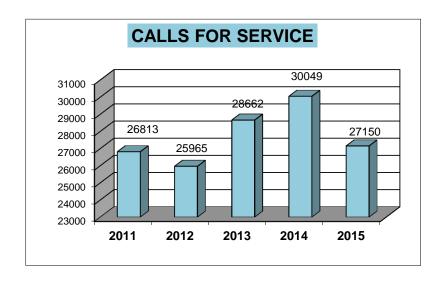
MED Rx RETURN

The Police Department joined with the Montgomery County District Attorney's Office to provide a method where people can safely dispose of unused prescription and over the counter medications. A Med Rx Return Box was placed in the police lobby where it is accessible 24 hours a day, 7 days a week. Prescription medication, patches, pet medication, over the counter medications, and vitamins are just a few examples of the medications that can be collected. No needles, liquids or inhalers can be collected at this site. These returned medications will then be turned over to the District Attorney's Office on the National Drug Take Back Initiative that they sponsor twice a year in October and in April, to be properly disposed of where the effects of these drugs do not end up in the rivers, streams and ground water. In 2015 we collected over 337 lbs. of prescription medication.

COMMUNITY RESPONSE ACTIVITIES AND PROGRAMS IN 2015

Internet Safety, DA National Drug Take Back Initiative, Tours of Police Headquarters, Bullying Education, Township Adventure Day Camp, Child Fingerprinting, Salvation Army Food Drive, Water Ice Coupon Program, Upper Merion Farmers Market, Police Chaplain Program, Citizens Advisory Board, School Walk Through Program, C.A.S.T. (Community Alliance for a Safer Tomorrow), presentation to Upper Merion Area School District Staff on Police Response to an Active Shooter, Cop Camp, Senior Scam Programs, Lock for Life Program, Coffee with the Cops, Police Week Demonstration, Scout Fingerprinting Merit Badge, Career Days, Survival 101, Med Rx Return, Seat Belt Safety Awareness in cooperation with the Montgomery County Health Department and PennDOT.

CALLS FOR SEF	PVICE
CALLS FOR SER	VVICE
2011	26813
2012	25965
2013	28662
2014	30049
2015	27150

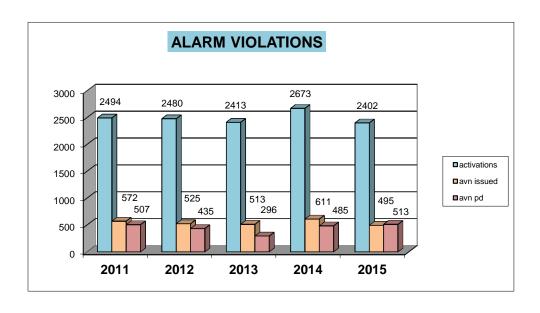


2015 ALARMS

In 2015 Patrol Officers responded to 2402 alarms, which was a decrease of 271 from 2014. Alarm Violation notices issued were 495 in 2015, which was a decrease of 116 from 2014.

ALARM VIOLATION NOTICES

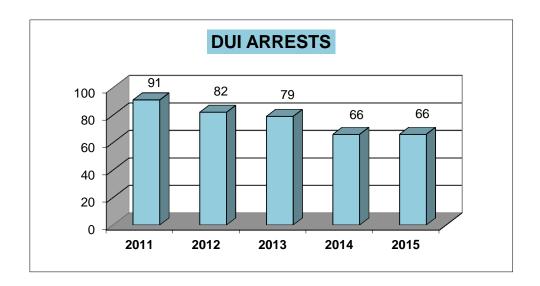
	2011	2012	2013	2014	2015
ACTIVATIONS	2494	2480	2413	2673	2402
AVN ISSUED	572	525	513	611	495
AVN PAID	507	435	296	485	513



DUI ARRESTS

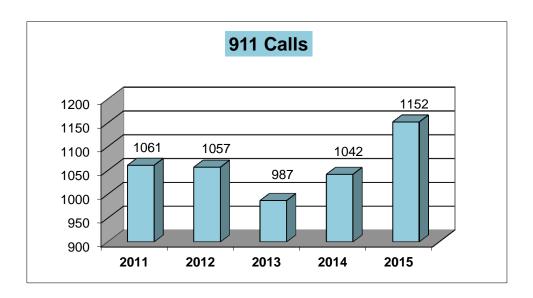
(Driving Under the Influence of Alcohol or Drugs)

The patrol division arrested 66 drivers for driving under the influence in 2015. The same number that were arrested in 2014. Several members of the department participated in the Valley Forge Area DUI Enforcement Team checkpoints throughout the year.



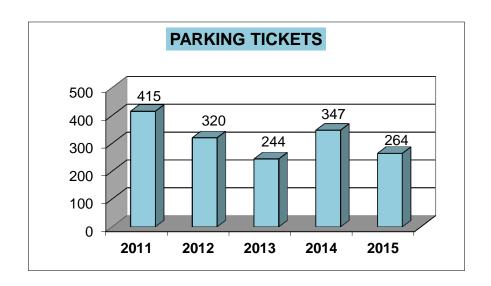
911 HANG-UP RESPONSES

911 hang up responses occur when a caller contacts the Montgomery County 911 Center and hangs up before providing any information. The caller's phone number and address are automatically displayed on the County computer screen. If a County Dispatcher is unable to get an answer on call back, then the location data is transferred to our department. Two officers are dispatched to the location to check on the situation. The vast majority of 911 hang-up calls turn out to be caused by accident, yet each one must be treated as a potential emergency. The Police Department continues their efforts to reduce nuisance locations for 911 hang-up calls.



PARKING TICKETS

264 parking tickets were issued in 2015 which was an decrease of 83 from 2014.



PARKING TICKETS

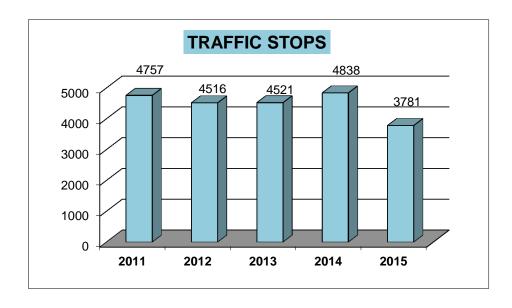
2011	2012	2013	2014	2015
415	320	244	347	264

TRAFFIC STOPS

In 2015 a total of 3781 traffic stops were initiated by the Patrol Division. The 2015 total represents an decrease of 1057 traffic stops over the 2014 total.

TRAFFIC STOPS

	2011	2012	2013	2014	2015
TOTAL	4757	4516	4521	4838	3781

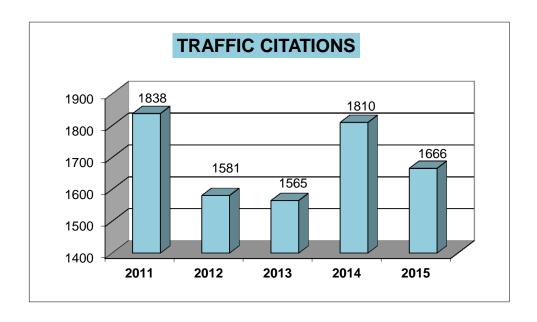


TRAFFIC CITATIONS

In 2015 a total of 1666 traffic citations were issued by the Patrol Division The 2015 total represents an decrease of 144 citations over the 2014 total.

TRAFFIC CITATIONS

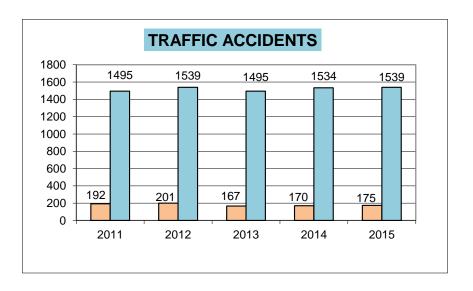
	2011	2012	2013	2014	2015
TOTAL	1838	1581	1565	1810	1666



TRAFFIC ACCIDENTS

2015

The police department investigated 1714 auto accidents in 2015. When compared with 2014, there was an increase of 10 accidents in 2015.



TRAFFIC ACCIDENTS

	2011	2012	2013	2014	2015
REPORTABLE*	192	201	167	170	175
NON-REPT.	1495	1539	1495	1534	1539
TOTAL	1687	1740	1662	1704	1714

^{*} A reportable accident requires death, injury or vehicle towing

2015 PART 1 CRIMES / CLEARED

Serious Crime as classified by the FBI

	CRIMES	CLEARED	% CLEARED
HOMICIDE	1	0	0%
RAPE	1	1	0%
ROBBERY	7	6	86%
ASSAULT	8	8	100%
AGGAGET	0	0	10070
BURGLARY	61	7	11%
THEFT**	1137	592	52%
AUTO THEFT	22	1	5%
ARSON	0	0	0%
TOTAL	1237	615	50%

2015 PART 2 CRIMES / CLEARED

Less Serious Crime as classified by the FBI

	CRIMES	CLEARED	% CLEARED
FORGERY & FRAUD	288	88	31%
OTHER ASSAULTS	51	44	86%
D=0=0 (0.10			
RECEIVING			
STOLEN PROP.	4	4	100%
DRUGS	76	71	93%
			3070
SEX CRIMES	16	21	131%
DISORDERLY			
CONDUCT	53	53	100%
			1.0070
LIQUOR LAWS	10	9	90%
VANDALIOM	407	40	00/
VANDALISM	107	10	9%
ALL OTHERS *	341	247	72%
TOTAL	946	547	58%

^{*}All others includes crimes that are not listed above. (Weapons Offenses, Prostitution, Public Drunkenness, DUI, and all other offenses).

^{*}Theft includes "retail theft" which is by far the most frequent crime committed in Upper Merion Township due to the large number of retail businesses.

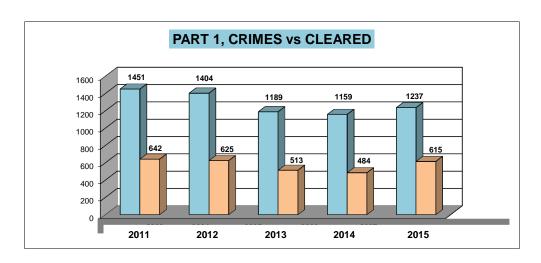
Uniform Crime Report (UCR)

PART 1 CRIMES 5 YEARS

	Criminal	Forcible					Auto	T	otal Part	%
YEAR	Homicide	Rape	Robbery	Assault	Burglary	Theft	Theft	Arson	Crimes	Change
2011	3	0	13	8	66	1330	30	1	1451	N/A
2012	2	1	11	7	65	1287	25	6	1404	-3.2%
2013	0	2	14	5	69	1073	25	1	1189	-15.3%
2014	0	0	16	9	66	1043	24	1	1159	-2.5%
2015	1	1	7	8	61	1137	22	0	1237	6.7%
TOTAL	6	4	61	37	327	5870	126	9	6440	

PART I CRIMES CLEARED 5 YEARS

	Criminal	Forcible					Auto	1	Total Part	%
YEAR	Homicide	Rape	Robbery	Assault	Burglary	Theft	Theft	Arson	Cleared	Cleared
2011	3	0	6	5	14	608	6	0	642	44%
2012	2	1	5	6	6	599	1	5	625	45%
2013	0	0	14	2	14	477	5	1	513	43%
2014	0	0	8	9	11	452	4	0	484	42%
2015	0	1	6	8	7	592	1	0	615	50%
TOTAL	5	1	33	22	45	2728	16	6	2879	
								•		•



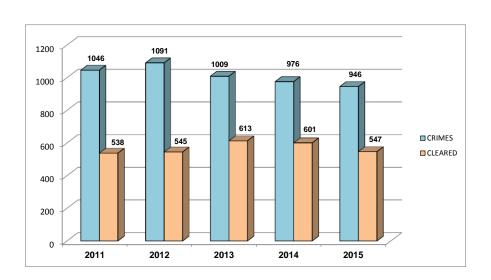
Uniform Crime Report (UCR)

PART 2 CRIMES - 5 YEARS

	FORGERY	OTHER	RECEIVING		SEX	DISORDERLY	LIQUOR		ALL		%
YEAR	COUNTERFEIT	ASSAULTS	STOLEN PROP	DRUGS	CRIMES	CONDUCT	LAWS	VANDALISM	OTHERS	TOTAL	CHANGE
2011	256	45	0	66	21	72	25	144	417	1046	N/A
2012	261	35	2	92	24	65	13	154	445	1091	4%
2013	197	57	0	89	18	63	18	117	450	1009	-8%
2014	244	35	2	117	16	49	14	116	383	976	-3%
2015	288	51	4	76	16	53	10	107	341	946	-3%
									•		
TOTAL	1246	223	8	440	95	302	80	638	2036	5068	

PART 2 CRIMES CLEARED - 5 YEARS

	FORGERY	OTHER	RECEIVING		SEX	DISORDERLY	LIQUOR		ALL		%
YEAR	COUNTERFEIT	ASSAULTS	STOLEN PROP	DRUGS	CRIMES	CONDUCT	LAWS	VANDALISM	OTHERS	TOTAL	CLEARED
2011	40	31	0	59	8	69	22	6	303	538	51%
2012	71	28	1	74	11	65	13	11	271	545	50%
2013	79	45	0	79	15	63	18	11	303	613	61%
2014	81	31	2	108	13	49	14	12	291	601	62%
2015	88	44	4	71	21	53	9	10	247	547	58%
TOTAL	359	179	7	391	68	299	76	50	1415	2844	l



2015 JUVENILE CRIME ARRESTS

Part I Crimes	Number of Arrests	Part II Crimes	Number of Arrests		
	2015		2015		
Homicide	0	Forgery	1		
Rape	0	Fraud	1		
Robbery	0	Embezzlement	0		
Assault	2	RSP	1		
Burglary	1	Vandalism	8		
Theft	85	Weapons	1		
MV Theft	0	Prostitution	0		
Arson	0	Sex Offenses	5		
		Drugs	8		
		DUI	0		
		Liquor Laws	12		
		Drunkenness	1		
		Disorderly Conduct	15		
		All Others except Traffic	11		
Total	88	Total	64		
		Grand Total	152		

2015 YOUTH AID PANELS					2015 CURFEW VIOLATIONS				
Referred	Referred Completed Dropped Still Active				Citations Issued	Citations Issued Warnings			
80	37	26	17		1	0	1		

JUVENILE ARRESTS										
	2011	2012	2013	2014	2015					
Total Arrests	312	220	229	171	152					

